PAPER • OPEN ACCESS

Estimation of Whole Blood(WB) and Anti-Hemophiliate Factor using Extended Kalman Filter in PMI Surabaya

To cite this article: A Muhith et al 2020 J. Phys.: Conf. Ser. 1538 012034

View the article online for updates and enhancements.



IOP ebooks[™]

Bringing together innovative digital publishing with leading authors from the global scientific community.

Start exploring the collection-download the first chapter of every title for free.

Estimation of Whole Blood(WB) and Anti-Hemophiliate Factor using Extended Kalman Filter in PMI Surabaya

A Muhith¹, T Herlambang², M Y Anshori³, R Rizqina³, D Rahmalia⁴, Hermanto⁵

¹ Nursing science Department – University of Nahdlatul Ulama Surabaya (UNUSA)

² Information System Department – University of Nahdlatul Ulama Surabaya (UNUSA)

³ Management Department – University of Nahdlatul Ulama Surabaya (UNUSA)

⁴ Mathematics Department – University of Islam Darul Ulum Lamongan

⁵ Management Department – University of PancaMarga

Email: teguh@unusa.ac.id

Abstract. Every hospital is required to have a Hospital Blood Bank (HBB), a service unit of the hospital responsible for the availability of blood for safe transfusion, of high quality and sufficient to support health services in the hospital and other health care centers. PMI (Indonesian Red Cross) continues to campaign for blood donations as part of a lifestyle (lifestyle). Every year, PMI set its targets of up to 4.5 million blood bags to meet the national blood needs, adjusted to the standards of the International Health Institute (WHO), which is 2% of the population for each day. With a continuous campaign by PMI, the stability of blood stock and distribution on target must be maintained, and the importance of blood distribution both blood coming from blood donors and blood distributed to PMI or other regional hospitals must be taken into account, therefore a software is required to estimate blood stock for the blood banks. In this paper an estimation of Whole Blood (WB) and Anti-Hemophiliate Factor (AHF) blood demand was made at PMI Surabaya. Estimation is made because a problem can sometimes be solved by using the previous information or data related to the problem. One estimation method used was Extended Kalman Filter (EKF), an estimation method with a fairly high degree of accuracy. Based on the simulation results, a numerical study was obtained based on the number of iterations, and that with 350 iterations showed a higher accuracy than those with 250 and 150 iterations. The accuracy reached was within the range of 95-98 %.

1. Introduction

Every hospital is required to have a Hospital Blood Bank (HBB), a service unit in the hospital responsible for the availability of blood for safe transfusion, of high quality and sufficient to support health services in hospitals and other health care centers. (Minister of Health Regulation 83/2014, Chapter III Article 40). HBB is a service unit established by the Hospital Director and can be part of a laboratory in a hospital.

Currently Indonesia still lacks 500 thousand bags of blood. According to WHO the minimum blood requirement in Indonesia shall be 2% of the population or around 5.1 million bags per year. In fact there are currently only 4.5 million bags out of 3, 05 million donors. Based on this, the Minister of Health in 2014-2019, Prof. Dr. dr. Nila F Moeloek, Sp. M (K) hopes that the community will be more involved and become donors, therefore PMI always conducts blood donor activities as often as possible by involving all elements of the society.

With the enactment of the Permenkes 83/2014, the role of hospitals having HBB is increasingly clear, especially in terms of the duties and responsibilities between HBB and UTD, previously unclear. Now by Permenkes (Health Minister Regulations) it has been emphasized that HBB is a hospital service integrated with UTD with clear duties and responsibilities set up, supported by buildings, facilities and

Content from this work may be used under the terms of the Creative Commons Attribution 3.0 licence. Any further distribution of this work must maintain attribution to the author(s) and the title of the work, journal citation and DOI. Published under licence by IOP Publishing Ltd 1

ICCGANT 2019		IOP Publishing
Journal of Physics: Conference Series	1538 (2020) 012034	doi:10.1088/1742-6596/1538/1/012034

infrastructure, equipment and specific personnels, including HR qualifications and job-description as well as the strength of the network of transfusion services between providers and health services, which up to now, has only covered the related institutions without involving the health department (SW) [1]. PMI continues to campaign for blood donations as part of a lifestyle. Every year, PMI sets a target of up to 4.5 million blood bags to meet the national blood needs, as adjusted to the standards of the International Health Institute (WHO), which is 2% of the population for each day.

With a continuous campaign by PMI, the stability of blood stock and distribution on target shall be maintained, and the importance of blood distribution both blood coming from blood donors and blood distributed to PMI or other regional hospitals shall be taken into consideration. Therefore, a software is needed to estimate blood stock for the blood banks. Many studies on estimation are carried out in all scientific fields, including estimation of stock price and profit company [2,3], steam drum water level [4], estimation of AUV trajectory and ASV position [5,6,7], and estimation of missile trajectories [8].

This paper examined the estimation of blood demand for Whole Blood (WB) and Anti-Hemophiliate Factor (AHF) types for the blood banks. Estimation should be made because a problem can sometimes be solved by using the previous information or data related to the problem with a fairly small error. So with the estimation of blood stock, it is expected to reduce errors in the distribution of blood in various regions or hospitals.

2. Blood Data of Whole Blood (WB) and Anti-Hemophiliate Factor (AHF)

The data of Whole Blood (WB) and Anti-Hemophiliate Factor (AHF) is shown as follows: **Table 1** Blood Data of WB type

	Table 1. Blood Data of WB type											
	Data of WB											
	Jan	Feb	Mar	Apr	May	June	July	Aug	Sep	Oct	Nov	Dec
2013	1018	1062	1083	1076	1222	1053	1007	1031	1039	1023	979	1052
2014	1103	953	972	812	872	906	871	1085	897	859	818	744
2015	890	865	911	797	787	687	643	801	730	686	666	723
2016	803	659	653	629	666	599	595	576	629	557	500	504
2017	579	611	675	583	637	488	647	684	581	715	749	612
2018	688	679	640	591	725	759	622	730	676	666	675	599

2010	000	017	010	571	125	157	022	- 150	070	000	015	577
				Tabl	e 2. Bl	ood Da	ta of A	.HF type				
Data of AHF												
	Jan	Feb	Mar	April	Mei	Juni	Juli	Agust	Sep	Okt	Nov	Des
2013	0	10	3	11	4	0	0	11	26	22	4	29
2014	2	0	0	13	0	0	8	6	0	11	5	18
2015	35	0	49	28	14	3	14	22	15	4	4	18
2016	37	3	5	0	4	3	4	0	0	13	9	2
2017	13	0	8	2	10	6	22	0	4	12	7	0

3. Extended Kalman Filter

The Extended Kalman Filter (EKF) algorithm can be seen [9]:

Model system and measurement model	
$x_k = f(x_{k-1}, u_{k-1}, w_{k-1})$	(1)
$z_k = h(x_k, v_k)$	(2)
$x_0 \sim N(\bar{x}_0, P_{x_0}), w_k \sim N(0, Q_k), v_k \sim N(0, R_k)$	(3)

1. Initialization

1538 (2020) 012034 doi:10.1088/1742-6596/1538/1/012034

	$\hat{x}_0 = \bar{x}_0$	
	$P_0 = P_{x_0}$	
2.	Time Update	
	Estimation: $\hat{x}_{k} = f(\hat{x}_{k-1}, u_{k-1}, 0)$	(4)
	Error covariance: $P_k^{-} = A_k P_{k-1} A_k^T + W_k Q_{k-1} W_k^T$	(5)
3.	Measurement Update	
	Kalman Gain: $K_k = P_k^{-}H_k^T [H_k P_k^{-} H_k^T + V_k R_k V_k^T]^{-1}$	(6)
ima	tion $\hat{x}_{l} = \hat{x}_{l}^{-} + K_{l}(z_{l} - h(\hat{x}_{l}^{-}, 0))$	(7)

Estimation $:\hat{x}_k = \hat{x}_k^- + K_k(z_k - h(\hat{x}_k^-, 0))$ (7) Error covariance: $P_k = (I = K_k H_k) P_k^-$ (8)

4. Simulation Result

From the blood data of WB and AHF types in Table 1 and 2, a mathematical function was obtained for the blood supply of WB and AHF types using Mathematica software. The Mathematica software simulation resulted in a function of WB and AHF as follows:

$$\begin{aligned} f_{wb}(x) &= 1025.13 - 1.3789x - 0.371 x^2 \\ f'_{wb}(x) &= -1.3789 - 0.742 x \\ f_{ahf}(x) &= 1548 - 3,137x + 0.869 x^2 \\ f'_{ahf}(x) &= -3,128 + 1,738 x \end{aligned}$$
(9)

from equations (9) and (10), the modified WB and AHF blood stock function model in (9) and (10) is discreted using the finite difference method and obtained as follows:

$$f_{wb_{k+1}} = (-1.3789 - 0.742x_k)\Delta t$$

$$f_{tc_{k+1}} = (-3.128 + 1.7382 x_k)\Delta t$$

After the function had been obtained it was simulated with the Matlab software. In this paper the simulation was done by using the Extended Kalman Filter (EKF) algorithm to the function of blood stock of Whole Blood (WB) and Anti-Hemophiliate Factor (AHF) type. The evaluation of the simulation results was done by comparing the real conditions in the field to the estimation results by the EKF application. This simulation used $\Delta t = 0, 1$ and 150, 250, and 350 iteration.

1538 (2020) 012034 doi:10.1088/1742-6596/1538/1/012034

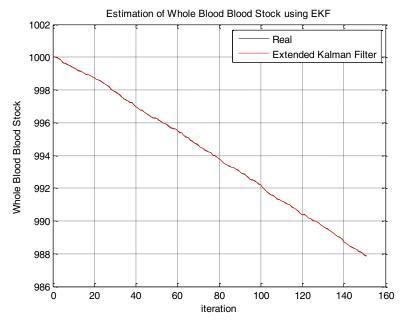


Figure 1. Estimation of WB Blood Stock using EKF method with 150 iterations

Figure 1-3 shows the Whole Blood (WB) stock estimation results by the application of the EKF method using 150, 250, and 350 iteration. Figures 1, 2 and 3 show that the estimation results of WB blood stock had high accuracy with an error of less than 2%, indicating that the estimation of the WB stock declined using either estimation of 150, 250, or 350 iterations. So it could be taken into consideration by PMI to get blood donors to avoid the shortage of blood stock of WB type.

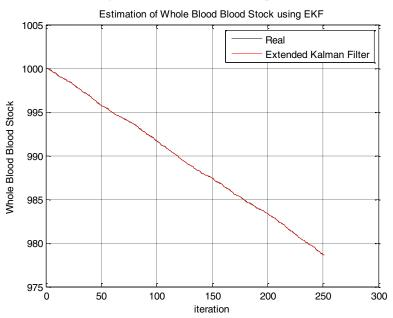


Figure 2. Estimation of WB Blood Stock using EKF method with 250 iterations

1538 (2020) 012034 doi:10.1088/1742-6596/1538/1/012034

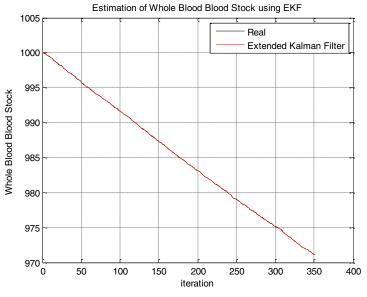


Figure 3. Estimation of WB Blood Stock using EKF method with 350 iterations

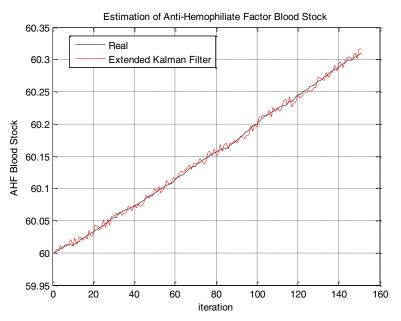


Figure 4. Estimation of AHF Blood Stock using EKF method with 150 iterations

Figure 4-6 is the Anti-Hemophiliate Factor (AHF) stock estimation results by the application of the EKF methods using 150, 250, and 350 iterations. Figures 4, 5 and 6 show that the estimation results of AHF blood stock had high accuracy with an error of less than 5%. as we can see in the real graphs. The accuracy of Extended Kalman Filter methods showed no significant difference. So it could be taken into consideration by PMI to get blood donors to avoid theoverload of blood stock of AHF type.

1538 (2020) 012034 doi:10.1088/1742-6596/1538/1/012034

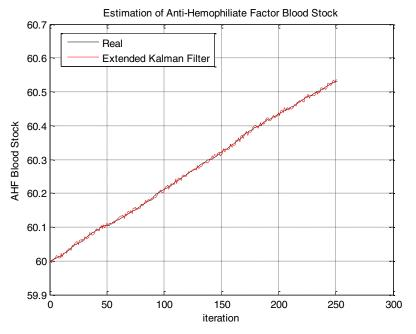


Figure 5. Estimation of AHF Blood Stock using EKF method with 250 iterations

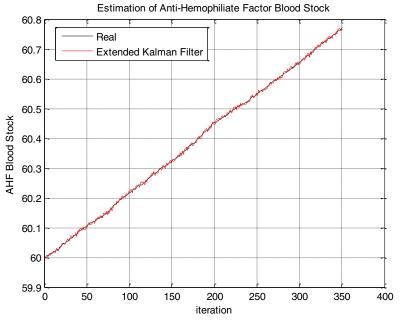


Figure 6. Estimation of AHF Blood Stock using EKF method with 350 iterations

In Table 3, it appears that the Extended Kalman Filter method using 350 iteration with RMSE of 0.00251 for WB Blood has higher accuracy than that of 250 and 150 iterations with RMSE of 0.00312 and 0.00381, and using 350 iterations with RMSE of 0.00451 for AHF blood has higher accuracy than that of 250 and 150 iterations with RMSE of 0.00484 and 0.00517. but the difference is not much. Likewise, in Figures 4 and 5 with 150 and 250 iteration. In conclusion, EKF method can be used as a method estimating either WB and AHF blood stock or other blood types.

1538 (2020) 012034 doi:10.1088/1742-6596/1538/1/012034

	150 Ite	eration	250 It	teration	and 350 iteration 350 Iteration		
	WB	ТС	WB	ТС	WB	ТС	
RMSE	0.00381	0.00517	0.00312	0.00484	0.00251	0.00451	
Simulation Time	6,20	69 s	8,	398s	10,	462 s	

In general, the methods of Extended Kalman Filter can be used as a method to estimate Whole Blood (WB) and Anti-Hemophiliate Factor (AHF) blood stock with high accuracy. Based on the numeric simulation results above, it is likely that method can also be used to estimate other type of blood stock, so it can support the work of blood transfusion management.

5. Conclusion

Based Conclusion could be drawn based on the results of the simulation analysis that the EKF method is an effective method for estimating WB and AHF blood stock with excellent accuracy and an error of less than 5%. Thus, its application can support the work of blood bank management.

Open problem. How to implemented Fuzzy Kalman Filter (FKF) for estimation of other type of blood stock in all cities in Indonesia.

Acknowledgement

This research was supported by LPPM – Nahdlatul Ulama Surabaya of University (UNUSA)

References

- [1]. Shanty W, Firdaus, Herlambang T 2018 Prediction of Availability of Packed Red Cells (PRC) at PMI Surabaya City Using Ensemble Kalman Filter as Management of Blood Transfusion Management Journal of Physics: Conf. Series 1211 012031
- [2], Karva D F, Katias P, Herlambang T and Rahmalia D 2018 Development of Unscented Kalman Filter Algorithm for stock price estimation Journal of Physics: Conf. Series 1211 012031
- [3]. Anshori M Y and Herlambang T 2019 Estimation Of Profitability Of A Company In PT. ABC Using Kalman Filter The 1ST International Conference On Bussines, Law, And Pedagogy
- [4]. Herlambang T, Mufarrikoh Z, Fidita D F and Rahmalia D 2017 Estimation Of Water Level And Steam Temperature In Steam Drum Boiler Using Ensemble Kalman Filter Square Root (EnKF-SR) Journal of Physics: Conf. Series 1008 012026.
- [5]. Herlambang T, Djatmiko E B and Nurhadi H 2015 Ensemble Kalman Filter with a Square Root Scheme (EnKF-SR) for Trajectory Estimation of AUV SEGOROGENI ITS International Review of Mechanical Engineering IREME Journal 9(6) Pp. 553-560.
- [6]. Herlambang T, Djatmiko E B and Nurhadi H 2015 Navigation and Guidance Control System of AUV with Trajectory Estimation of Linear Modelling Proc. of International Conference on Advance Mechatronics, Intelligent Manufactre, and Industrial Automation, IEEE, ICAMIMIA pp. 184-187
- [7]. Nurhadi H, Herlambang T and Adzkiya D 2019 Position Estimation of Touristant ASV Using Ensemble Kalman Filter International Conference on Mechanical Engineering, 28-29 August 2019
- [8]. Herlambang T 2017 Design of a Navigation and Guidance System of Missile with Trajectory Estimation Using Ensemble Kalman Filter Square Root (EnKF-SR). International Conference on Computer Applications and Information Processing Technology (CAIPT)-IEEE, Bali

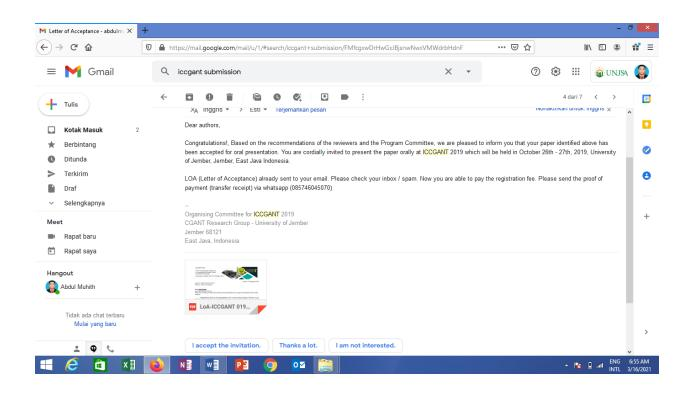
1538 (2020) 012034 doi:10.1088/1742-6596/1538/1/012034

[9]. Herlambang T, Subchan and Nurhadi H 2019 Estimation of UNUSAITS AUV Position of Motion Using Extended Kalman Filter (EKF) *International Conference on Advance Mechatronics, Intelligent Manufactre, and Industrial Automation,* IEEE, ICAMIMIA 2019

) → C' û	🖸 🔒 htt	ps://mail.google	com/mail/u/1/#search/i	ccgant+submission/FMfcgxwDrHnCMjLVSqhpGKQr	rGxKJwxB	… ⊠ ☆		111/	•
= 附 Gmail	Qi	ccgant submi	ssion		× •	0	÷::	() ()	JNJSA
Tulis	\leftarrow	0 0	î î 0	¢ , 3 b :			7 dari 7	<	>
Kotak Masuk 2		ICCGAN	<mark>T</mark> 2019 <mark>submiss</mark>	sion 45 Kotak Masuk ×				ē	c Î
 Berbintang Ditunda 		ICCGANT 201 kepada saya 💌	9 <iccgant2019@easycha< td=""><td>air.org></td><td></td><td>Sel, 10 Sep 2019 2</td><td>3.26 🕁</td><td>*</td><td>:</td></iccgant2019@easycha<>	air.org>		Sel, 10 Sep 2019 2	3.26 🕁	*	:
 Terkirim 		文 Inggri	dari:	ICCGANT 2019 < iccgant2019@easychair.org>		Nonal	tifkan untuk:	Inggris ;	<
Draf		Dear authors	kepada:	Abdul Muhith <abdulmuhith@unusa.ac.id></abdulmuhith@unusa.ac.id>					
-		bour dathere	tanggal:	10 Sep 2019 23.26					
 Selengkapnya 		We received	subjek: dikirim oleh:	ICCGANT 2019 submission 45 easychair.org					
leet		Authors : Ab	ditandatangani oleh:	easychair.org	a Rahmalia				
Rapat baru		Title : Estin Number : 45	keamanan:	Enkripsi standar (TLS) Pelajari selengkapnya	ilter in PMI Surabaya				
🗍 Rapat saya		The paper wa	> :	Penting menurut keahlian Google.					
angout		Thank you for s	ubmitting to ICCGANT 2	019.					
Abdul Muhith +		Best regards, EasyChair for I	CCGANT 2019.						
Tidak ada chat terbaru Mulai yang baru									
<u>د</u> و		🔦 Balas	🔿 Teruskan						

-) → C' ŵ	🔽 🔒 ht	tps://mail.google.g	om/mail/u/1/#search/u	ccgant+submission/FMfcgxwDrHnCMjLVSghnCDWT	sl MxfvCV	⊠ ☆	1	II\ 🗉	۲	<i>i</i> * =
= M Gmail	٩	iccgant submit		egune - sounnacion, rinegan zin neurger og mez en	× •	⑦ \$\$			UNJSA	
- Tulis	÷	0	Î 🖻 C	♥↓ ■ :		5	dari 7	<	>	81
Kotak Masuk 2		ICCGAN	<mark>T</mark> 2019 <mark>submis</mark> s	sion			~	ē	Ø	
BerbintangDitunda		EasyChair <no kepada saya 👻</no 	reply@easychair.org>			Sel, 10 Sep 2019 23.26	☆	*	:	¢
> Terkirim		文 _A Inggri	dari:	EasyChair <noreply@easychair.org></noreply@easychair.org>		Nonaktifkan	untuk:	Inggris	×	e
Draf Draf		Dear Abdul N	kepada: tanggal:	Abdul Muhith <abdulmuhith@unusa.ac.id> 10 Sep 2019 23.26</abdulmuhith@unusa.ac.id>					- 1	
 Selengkapnya 		Teguh Herlan paper to <mark>ICC</mark> I	subjek: dikirim oleh:	ICCGANT 2019 submission easychair.org						+
Meet Rapat baru Rapat saya		Estimation o	ditandatangani oleh: keamanan: >:	easychair.org	PMI Surabaya					
Hangout			as one of the authors of nter the <mark>ICCGANT</mark> 2019 uld visit	Web						
Tidak ada chat terbaru Mulai yang baru		If you have no E first create an a should use the	nair.org/conferences/?cor EasyChair account you s account. To this end, you above mentioned Web p have no EasyChair acco	hould						>

Meet been accepted for oral presentation. You are cordially inv of Jember, Jember, East Java Indonesia. archma.rzqina@unusa.ac.id, dinita rahmalia 27th, 2019 Image: Rapat baru LOA (Letter of Acceptance) already sent to your email. P ayment (transfer receipt) via whatsapp (085746045070) subjek: dikitri oleh: gmail.com Letter of Acceptance) send the p	 ₩ UNUSA 			
Tulis Letter of Acceptance Kotak Masuk × Image: Set 17 Sep 2019 20.21 Image: Set 17 Sep 2019 20.21 Image: Set 17 Sep 2019 20.21 Image: Set 17 Sep 2019 20.21 Image: Set 17 Sep 2019 20.21 Image: Set 17 Sep 2019 20.21 Image: Set 17 Sep 2019 20.21 Image: Set 17 Sep 2019 20.21 Image: Set 17 Sep 2019 20.21 Image: Set 17 Sep 2019 20.21 Image: Set 17 Sep 2019 20.21 Image: Set 17 Sep 2019 20.21 Image: Set 17 Sep 2019 20.21 Image: Set 17 Sep 2019 20.21 Image: Set 17 Sep 2019 20.21 Image: Set 17 Sep 2019 20.21 Image: Set 17 Sep 2019 20.21 Image: Set 17 Sep 2019 20.21 Image: Set 17 Sep 2019 20.21 Image: Set 17 Sep 2019 20.21 Image: Set 17 Sep 2019 20.21 Image: Set 17 Sep 2019 20.21 Image: Set 17 Sep 2019 20.21 Set 17 Sep 2019 20.21 Image: Set 17 Sep 2019 20.21 Set 17 Sep 2019 20.21 Image: Set 17 Sep 2019 20.21 Set 17 Sep 2019 20.21 Image: Set 17 Sep 2019 20.21 Set 17 Sep 2019 20.21 Image: Set 17 Sep 2019 20.21 Set 17 Sep 2019 20.21 Image: Set 17 Sep 2019 20.21 Set 17 Sep 2019 20.21 Image: Set 17 Sep 2019 20.21 Set 17 Sep 2019 20.21 Image: Set 17 Sep 2019 20.21 Set	₽ 2			
Image: Notar Masuk 2 2 Image: Notar Masuk 2 2 Image: Notar Masuk 2 2 Image: Notar Masuk	★ :			
Image: Constraint grant uniq = (ccgant uniq = (ccg				
Terkinin Production Draf Dear authors, Selengkapnya Congratulationsl, Based on the recommendations of the r been accepted for oral presentation. You are cordially inv of Jember, Jember, East Java Indonesia. Rapat baru LOA (Letter of Acceptance) already sent to your email. P payment (transfer receipt) via whatsapp (085746045070) Rapat saya payment (transfer receipt) via whatsapp (085746045070)	Inggris 🗙			
Draf Dear authors, TEGUH HERLAMBANG <teguh@unusa.ac.id>, ✓ Selengkapnya Congratulations!, Based on the recommendations of the r been accepted for oral presentation. You are cordially invi of Jember, Jember, East Java Indonesia. TEGUH HERLAMBANG <teguh@unusa.ac.id, yusak.anshori@unusa.ac.id, dinitir anhmalla dentified al 27th, 2015 Image: Rapat baru LOA (Letter of Acceptance) already sent to your email. P payment (transfer receipt) via whatsapp (085746045070) Subjec: Letter of Acceptance send the p</teguh@unusa.ac.id, </teguh@unusa.ac.id>				
× Selengkapnya Congratulationsl, Based on the recommendations of the r been accepted for oral presentation. You are cordially inv of Jember, Jember, East Java Indonesia. yusak.anshori@unusa.ac.id, rachma.rtzqina@unusa.ac.id, dinita rahmalia 27th, 2019 Rapat baru LOA (Letter of Acceptance) already sent to your email. P payment (transfer receipt) via whatsapp (085746045070) dikirim oleh: gmail.com subjek: Letter of Acceptance send the p				
Rapat baru LOA (Letter of Acceptance) already sent to your email. P subjec: Letter of Acceptance send the p Rapat saya payment (transfer receipt) via whatsapp (085746045070) dikirim oleh: gmail.com	identified above has 27th, 2019, University			
IDA (Letter of Acceptance) already sent to your email. P Subject Letter of Acceptance send the p Rapat saya payment (transfer receipt) via whatsapp (085746045070) dikirim oleh: gmail.com				
	proof of			
Hangout ditandatangani oleh: gmail.com				
Abdul Muhith + CGANT Coroup - University of Jember Jember 68121				
East Java, Indonesia Tidak ada chat terbaru Mulai yang baru				



ICCGANT 2019

The 3rd International Conference on Combinatorics, Graph Theory, and Network Topology



Jember, 12nd September 2019

Our Ref: 001/ICCGANT/IX/2019 Subjects : Letter of Acceptance

Dear Abdul Muhith,

Paper Id: ICCGANT 019-045.

Paper Title: Estimation of Whole Blood (WB) and Anti Hemophiliate Factor using Extended Kalman Filter in PMI Surabaya

Congratulations! Based on the recommendations of the reviewers and the Program Committee, we are pleased to inform you that your paper identified above has been accepted for oral presentation. You are cordially invited to present the paper orally at ICCGANT 2019 which will be held on October 26-27, 2019, in Jember, East Java Indonesia.

Please prepare your manuscript and send your full paper to us through the easychair system by November 4, 2019. Please notify the following important dates.

Notification of Acceptance (2 nd Batch)	20 September 2019
Payment for Early Bird	13-20 September 2019
Payment for Standard	21-30 September 2019
Conference Date	26-27 October 2019
Paper Submission for Publication	4 November 2019
Notification of Acceptance	20 November 2019
Camera Ready for Publication	27 November 2019
	Payment for Early BirdPayment for StandardConference DatePaper Submission for PublicationNotification of Acceptance

Registration Fee

Category	Early bird registration (13-20 September 2019)	Standard registration (21-30 September 2019)
International Standard Presenter	US\$275	US\$300
International Student Presenter	US\$175	US\$200
Second paper for International presenter (max. 3 papers)	US\$ 85	US\$ 115
Indonesian Standard Presenter	Rp. 1,100,000	Rp. 1,350,000
Indonesian S2 Student/Teacher Presenter	Rp. 1,000,000	Rp. 1,250,000
Indonesian S1 Student Presenter	Rp. 900,000	Rp. 1,150,000
Second paper for Indonesian presenter (max. 3 papers)	Rp. 750,000	Rp. 950,000
Participant Only	Rp. 600,000	Rp. 700,000

Now you can pay the registration fee. It can be paid by bank transfer to:

Bank name: BNI SYARIAH JEMBER

Account name: Panitia ICCGANT 2018

Account number: 8882222089

Address: BNI Syariah Cabang Jember, Indonesia

(For international transfer, the SWIFT Code is **BNINIDJA**)

Note: Please send your bank transfer receipt via WA 085746045070. If your papers are selected for a publication in Journal of Physics: Conference Series indexed by Scopus, the publication fee will be charged when your paper has been accepted. The charge will be Rp. 1.750.000,-

Finally, we would like to further extend our congratulations to you and we are looking forward to seeing you in our conference.

Chairperson for ICCGANT 2019

Signed by Prof. D A F I K ICCGANT 2019

The 3rd International Conference on Combinatorics, Graph Theory, and Network Topology

University of Jember, 26th-27th October 2019

